

## Magnaflow 440 Pump

Spa & Whirlpool



## High performance pump for whirlpool & spa

In our Magnaflow 440 pump range you will find both single speed and 2-speed models.

### Excellent flow performance

This unique pump offers excellent flow performance for large whirlpool applications and spas with multiple features and jets.

#### Therapy and filtration in one

The 2-speed Magnaflow pump can be used for therapy at high

speed and filtration at low speed.

### **Drain connections**

The pumps are supplied with center suction and 3 drain connections to ensure total drainage upon mounting angle.

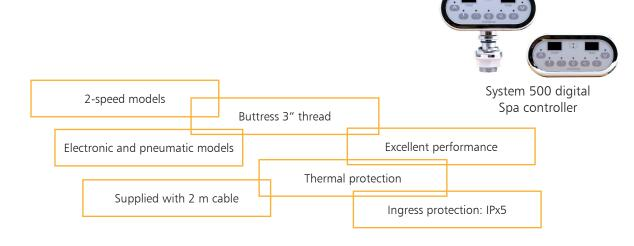
### Recommendation

Use the 2-speed model together with our System 500 Digital to control all functions in your spa including hydro massage and fil-

ter pump (filtration at low speed).

### Approvals

The Magnaflow 440 pumps are TÜV approved according to European norms EN60335-1 and EN60335-2-41 with focus on EN60335-2-60 where relevant.

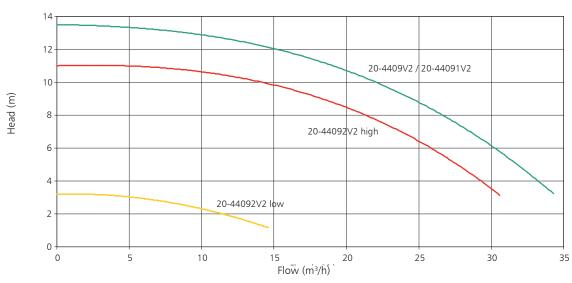


# Magnaflow 440 Pump

## Model overview

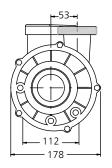
Article no.	Power P2		V/Hz	Phase
	kW	HP		
20-4409V2 20-44091V2 20-44092V2	1.50 1.50 1.10	2.00 2.00 1.50	230/50 230/50 230/50	Single

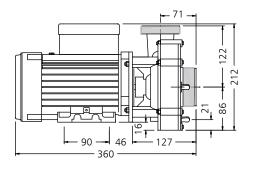
## Performance curves

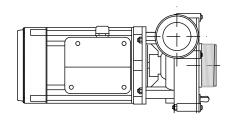


## **Dimensions**

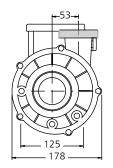
## 20-4409V2 & 20-44091V2

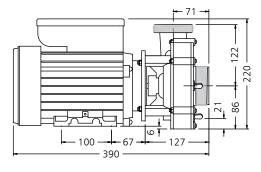


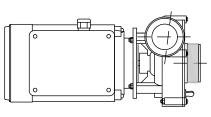




## 20-44092V2







Dimensions in mm

